

## Aging & Technology presented by Dr. Winifred E. Newman March 5, 2021

### **TODAY'S SPEAKER**

Winifred E. Newman, PhD is the Mickel Professor of Architecture at Clemson University and the Associate Dean for Research and Academic Affairs. She concentrates on spatial perception in architecture, ecological psychology, and neuroaesthetics with active research data visualization, mapping, STEM learning environments, and histories of technology and science. Dr. Newman also serves as Director of the Institute for Intelligent Materials, Systems and Environments (CU-iMSE).



## **Aging and Technology**

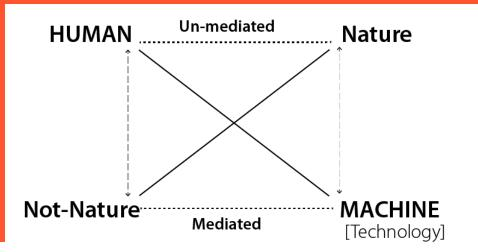
2021 Carolina Center on Alzheimer's Disease and Minority Research (CCADMR) RESEARCH EDUCATION SEMINAR March 5, 2021 | Via Live Stream

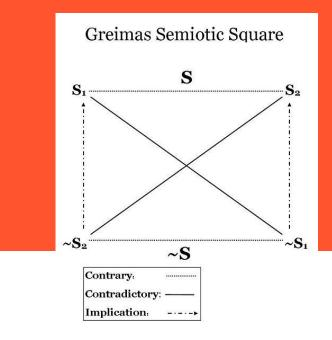
Dr. Winifred E Newman

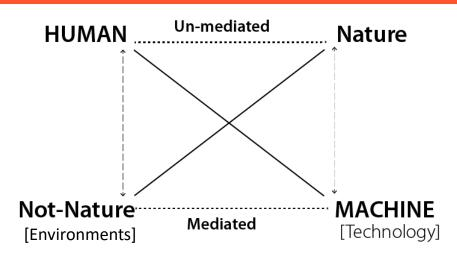


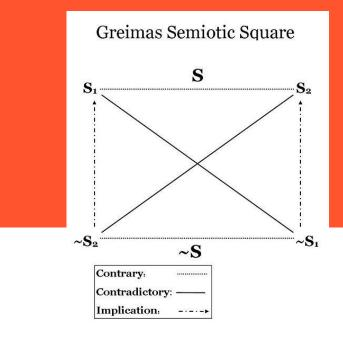
## **1.0 Technology and Humans**

Q1.0 What is the relationship between the us and our environments? Q1.1 What is the relationship between us and our technologies? Q1.2 What is the relationship us and Nature?





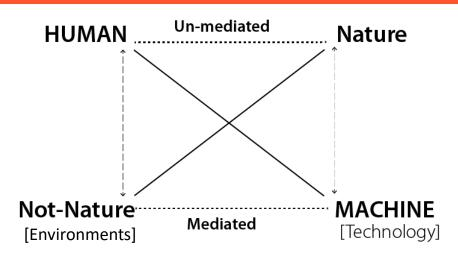


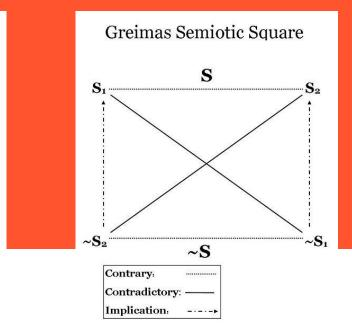


Man/nature or Machine/not-nature

Nature/Man/Machine

Nature/Not-Nature [Man]






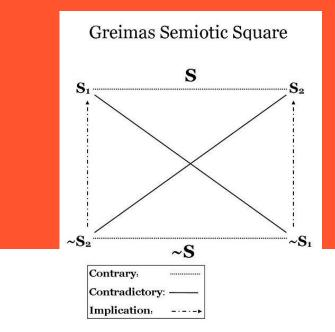
Man/nature or Machine/not-nature

Nature/Man/Machine

Nature/Not-Nature [Man]

Individual/Society Perception/Senses






Man/nature or Machine/not-nature

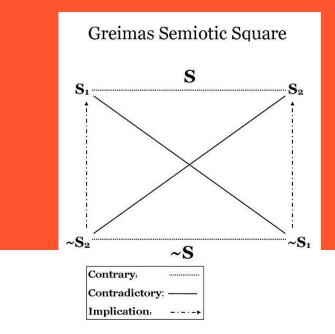
Nature/Man/Machine

Nature/Not-Nature [Man]

<sup>™</sup> Individual/Society

Perception/Senses

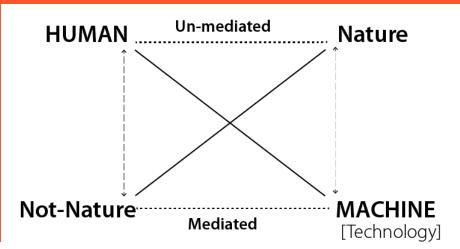


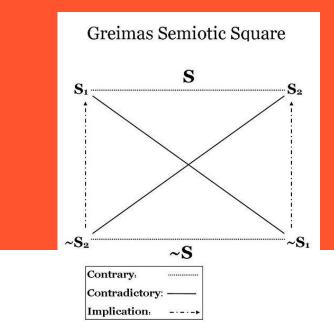


Man/nature or Machine/not-nature

Nature/Man/Machine

Nature/Not-Nature [Man] Individual/Society Perception/Senses

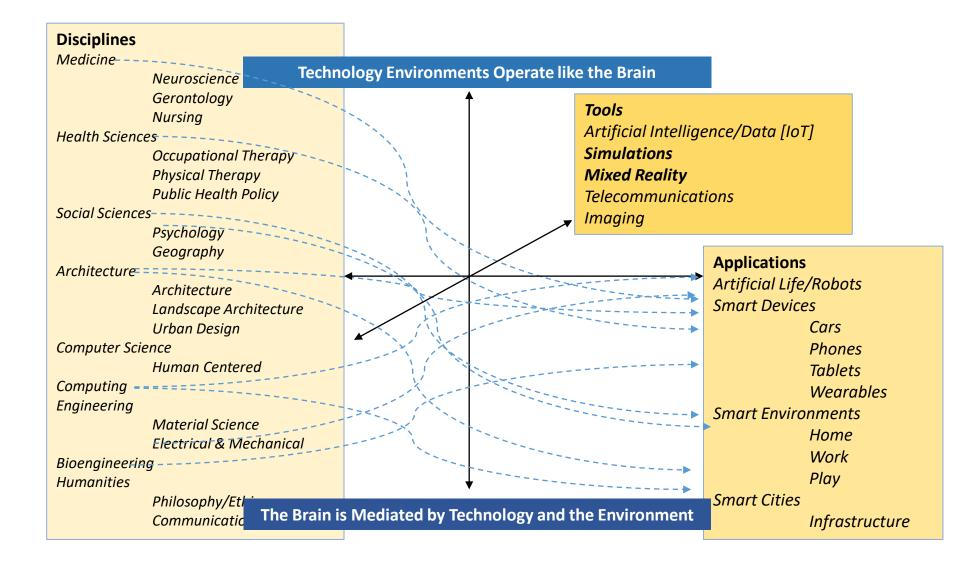





Man/nature or Machine/not-nature

#### Nature/Man/Machine

Nature/Not-Nature [Man] Un-Mediated Individual/Society Mediated Perception/Senses





## **ZOYS AVATAR** PROJECT MILESTONES

STRATEGIC SOCIAL INITIATIVE

#### Avatar D 2040 - 2045

A hologram-like avatar

#### Avatar C 2030 - 2035

An Avatar with an artificial brain in which a human personality is transfered at the end of one's life


#### Avatar B 2020 - 2025

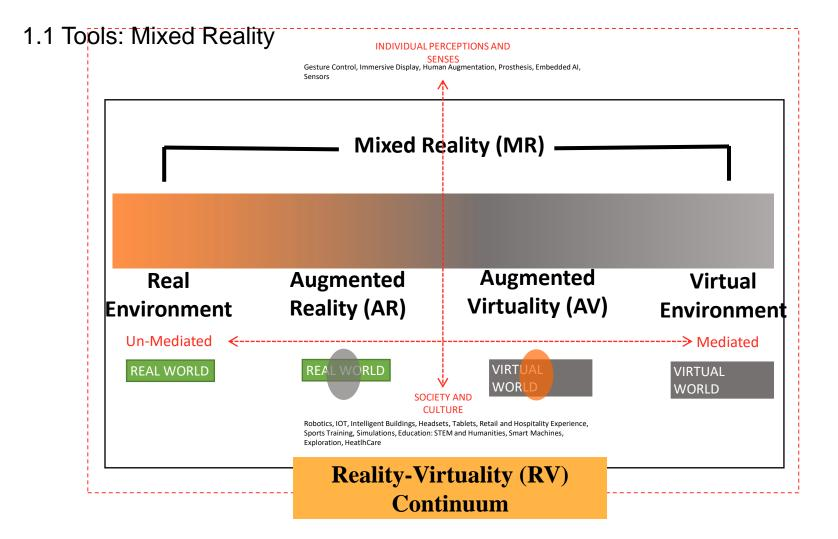
An Avatar in which a human brain is transplanted at the end of one's life

#### Avatar A 2015 - 2020

A robotic copy of a human body remotely controlled via BCI

1.1 Tools: Digital Twin/Human





### 2.0 Cases

 Health STAT-Map (AI/Data/Public Health/Geography)
Home as Health Intervention (Architecture/Occupational Therapy)
Mapping Visual Stimulus Complexity & Spatial Navigation: Factors that Change with Age (Cognitive Neuroscience/Architecture)

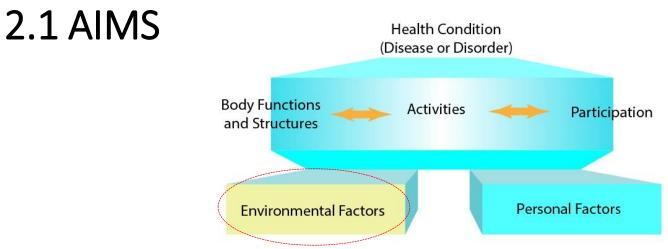
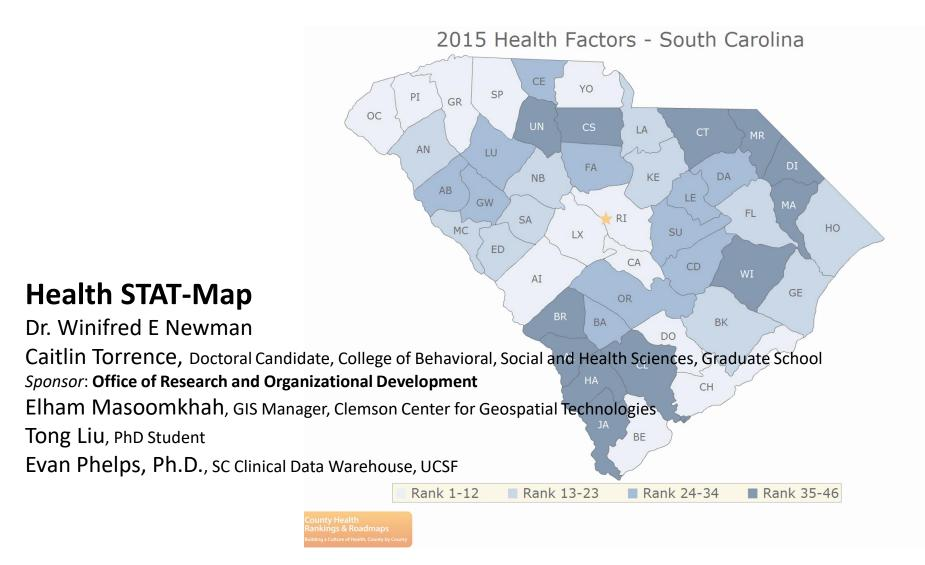


Figure 1: Interaction between components of ICF (WHO 2001: 18)

**Aim 1:** Examine associations between environment and humans using: a) observation of brain functioning, b) measurements of affect or physical performance and c) data

**Aim 2**: Examine performance as function of a) mediated environments, b) social engagement, c) cognitive and/or physical health.



2015 Health Factors - South Carolina

The needs of the aging population across the United States are a critical issue. In the State of South Carolina at one-fifth or 1 million citizens will be affected, almost one in five residents of the projected 5.1 million people in the State by 2030.

The *SC Institute of Medicine and Public Health* identified six crucial areas:

- 1) promoting system efficiency and coordination;
- 2) strengthening the full spectrum of long-term services and supports;
- 3) ensuring an adequate and trained workforce;
- 4) protecting vulnerable adults;
- 5) supporting family caregivers; and promoting choice and
- 6) independence through education.

YO SP GR "The issue of aging is the central public health challenge of our, lifetime.' -Former S.C. Lt. Gov. Glenn McConnell, 2014 CH BE Rank 1-12 Rank 13-23 Rank 24-34 Rank 35-46

Adult Medicaid Diabetes High Prevalence Areas And Persistent Poverty Counties in South Carolina

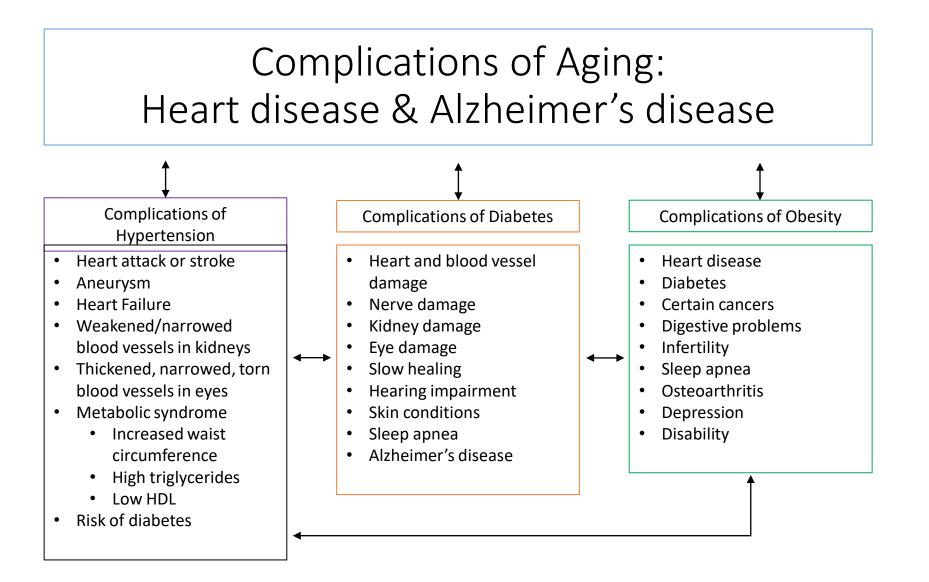
## **Health Stat-Map**

A statistical profile aggregated from existing data describing South Carolinians and their unique health and wellness concerns using machine learning or Al and GIS software to create an interactive map of existing data as an analytical support tool to promote more efficient and effective health planning.

**Research question:** Can we create better data decision spaces using AI using multiple data sets?

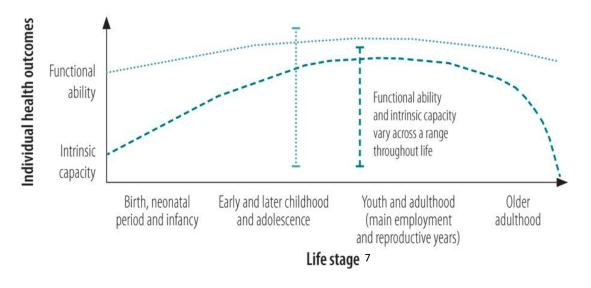
**CI team task:** Extract, analyze and provide multiple correlations for health data. Interface to include geospatial maps.

marpee, BC MMUE, December 2012; USDA ( 1983), Polymory 113, 123 Central Bornau, 2018.



## Life Course Approach

- Asserts that "insults" at all stages and ages of life have influence on health and well-being later in life<sup>9</sup>
  - Cumulative risks
  - Critical periods
- Incorporates both social and biological explanations of health outcomes and disease



"The study of long-term biological, behavioral, and psychosocial processes that link adult health and disease risk to physical or social exposures acting during gestation, childhood, adolescence, earlier in adult life, or across generations."<sup>8</sup>

## Methodological Approach, Research Questions & Data Request

**Overarching research question:** Can we distinguish aging versus age-related illnesses in a given population?

#### Age-related illness of focus:

- 1. Heart disease
- 2. Alzheimer's disease

#### Sub-focus areas:

- 1. Obesity
- 2. Diabetes
- 3. Hypertension

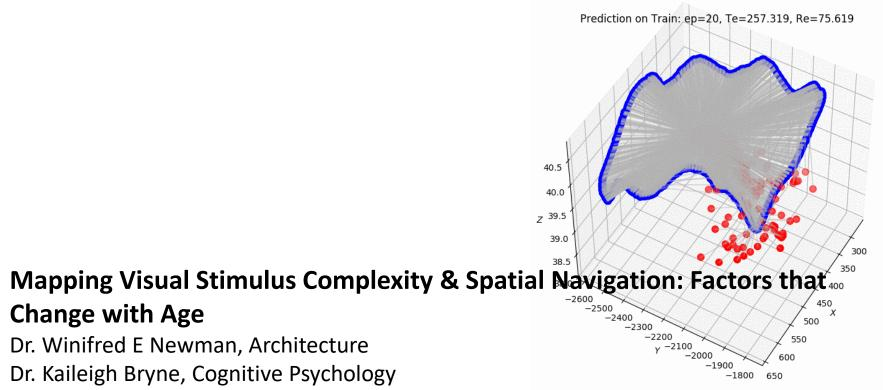
#### **Model Specific Research Questions**

- 1. What is the average age of onset of heart disease by zip code?
- 2. What is the average age of onset of Alzheimer's disease by zip code?
- 3. What is the average age of onset of obesity by zip code?
- 4. What is the average age of onset of diabetes by zip code?
- 5. What is the average age of onset of high blood pressure by zip code?

#### **Statistical Model**


Age at onset of (health condition) =  $\mathcal{B}_0 + \mathcal{B}_1$ (Geographic deprivation) +  $\mathcal{B}_2$ (Social environment) +  $\mathcal{B}_3$  (Health behaviors) +  $\mathcal{B}_4$ (Healthcare access\*)

\*Will depend on the key outcome variable.



- Dr. Leslie Ross, Cognitive Psychology
- Dr. Kapil Mandathil, Engineering
- Tong Liu, PhD Student
- Sponsor: Clemson Research Grant

PoseNet implementation for self-driving car localization using Pytorch on Apolloscape dataset. https://capsulesbot.com/blog/2018/08/24/apolloscape-posenet-pytorch.html

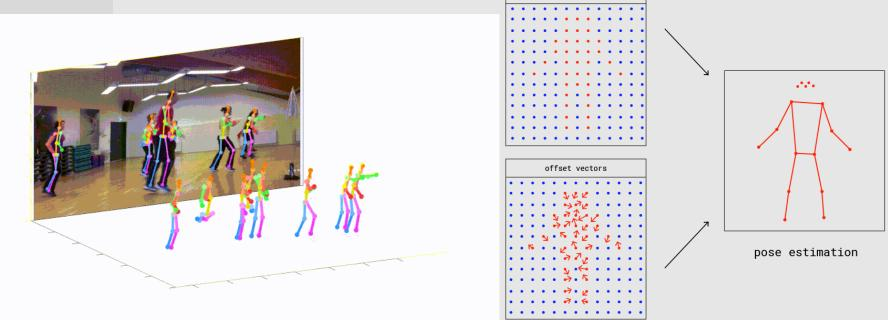


Age-related changes to mobility are a significant factor in longevity and quality of life in older adults. Mobility is directly related to changes in spatial navigation impacted by stimulus complexity in the immediate environment. It is critical to identify changes in spatial navigation due to decline in sensory perception. This study proposes a novel way to assess changes in space navigation based on stimulus complexity and age. It is expected that modeling mobility behavior based on age and stimulus complexity will help us predict a "mobility" age and address potential fall hazards more effectively.

Accounting for body schema therefore lies at the essence of *pre-reflective-architecture-body communication* (Jelic, 2014) as it enables us to engage with the built environment by providing us with access to our bodily-self and the conscious experience of a built environment.

This research proposes looking at body schema through the dynamic interaction between close-to-automatic processes reflected in body posture (pose) allowing us to "see" the state of bodily self-conscious

experience as a subject navigates a spatial environment.



keypoint heatmap

Fig. 2 Modified configuration of stair to reflect simulation experiment for spatial perception for patient with visual agnosia presenting with limited ability to distinguish objects and limited depth perception. Fig. 1 Staircase

## **3.0 Next Steps**

Adaptable Environments
Interactive/Responsive Environments
Wearables

4. Space as Membrane

# Thank you for participating!

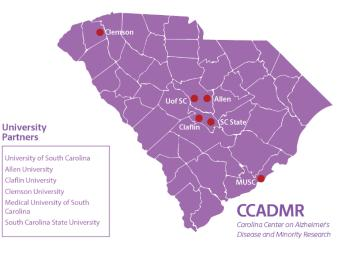
Please give us your feedback about the session by answering a brief survey.

#### To access the survey:

- Scan the QR code here *or*
- Complete the survey once you are emailed a link at the conclusion of the seminar

The QR code appears here or it can be accessed via the Survey Link.





## Thank you!

If you have any questions, please contact Quentin McCollum <u>mccolluq@email.sc.edu</u> or Brianna Ashford- Carroll, <u>ashfordb@email.sc.edu</u>.

