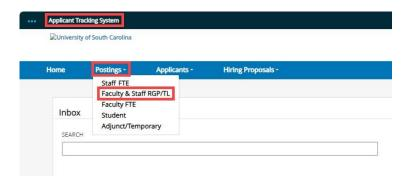


Faculty & Staff - Research Grant & Time Limited

The following user types can create a posting:

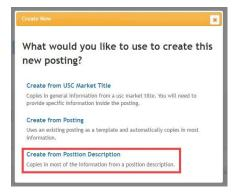
- Initiator
- Department HR Contact
- College Division HR Contact
- 1) Make sure you are in the Applicant Tracking Module and log in as the appropriate user type to create the posting. Select the Postings drop-down menu and select Faculty & Staff RGP/TL.



2) Click the Create New Posting button found in the upper righthand corner of the screen.



3) Select the option you would like to create the posting from. Faculty & Staff RGP/TL are required to create from the position description.

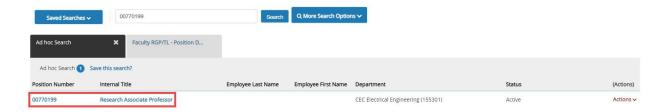


Page | 1 Revised November 2023



Faculty & Staff - Research Grant & Time Limited

4) Locate the position description you would like to advertise by entering the title or position number in the Keyword search area or scroll down the page to locate the position.



5) Hover over the action button to the right side of the position chosen and select Create From tab.



6) The system will generate a posting settings page for New Posting. It should populate with the position title information and your organizational information. The organizational information can be edited if needed.

Internal Title	Research Associate Professor
Organizational Unit	
Campus *	USC Columbia (USC Columbia)
College/Division *	College of Engineering and Computing (College of Engineering and Computing-DIV)
Department *	CEC Electrical Engineering (155301)

Page | 2 Revised November 2023



Faculty & Staff - Research Grant & Time Limited

7) The following section will list various job alert categories. Click in the box to the left of the category to select it. **Note:** You can select as many categories as applicable for the posting.

Job Alert		
Job Alert Categories		
☐ Academic Administration		
Academic Advising		
Accounting		
☐ Administrative		
Admissions		
Alumni Management		
☐ Animal Care		
☐ Arts & Humanities		
Athletics Administration		

8) The Applicant Workflow section will have a singular field with a drop-down menu. This selection allows you to select what status is placed on an application when it is submitted. The only available option is Under Review by Department/Committee.

Applicant Workflow	
Workflow State	Under Review by Department/Committee ▼
	When an application is submitted for this job, it should move to which state in the Candidate Process workflow?

Optional: References Section

9) In the References section, you have the option to initiate an automated reference collection process through PeopleAdmin when creating a posting. This process will allow reference letter providers to submit confidential letters of recommendation directly to the PeopleAdmin system via email. <u>Review the</u> <u>Automated Reference Letter Collection Process</u> job aid for additional information.

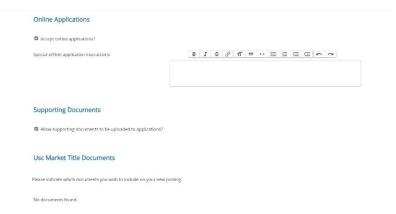


Page | 3 Revised November 2023



Faculty & Staff - Research Grant & Time Limited

10) The final fields on this page include the ability to accept online applications, supporting documents, and USC market title documents. The online applications section will already be selected and has a space for you to type in any special instructions for applicants. The supporting documents box is not already selected for you like online applications. Always make sure to select this by clicking the box to the left of the text.



11)Once the information is completed on the posting settings page, select Create New Posting to move forward.



12) <u>Posting Details:</u> Select an appropriate logo for the posting. Select the appropriate logo by copying the URL next to the image and pasting it in the red box at the top of the page. You must copy/paste the entire link including the < and > at the start and end in order for the logo to appear.

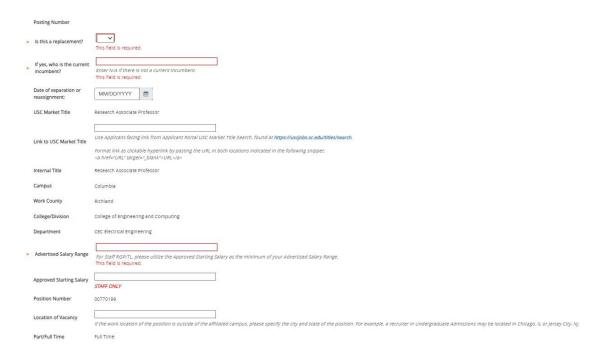
Page | 4 Revised November 2023



Faculty & Staff - Research Grant & Time Limited



13)Complete the general posting required fields. Like the previous page, all fields marked with an asterisk are required.



Note: The Advertised Salary Range field will accept alpha and numeric characters. If a numeric character is entered, a dollar sign will need to be added.

14) Under the Benefits for Research Grant or Time Limited Positions section, indicate the appropriate answers - this feeds the hiring proposal so accuracy is imperative. Under the Position Description section, enter text for the Advertised

Page | 5 Revised November 2023

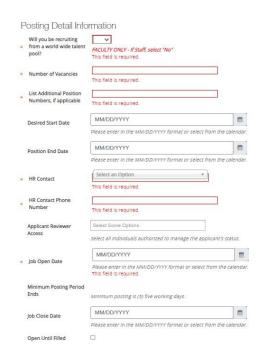


Faculty & Staff - Research Grant & Time Limited

Job Summary. This information will be used on the job advertisement across various job boards. The minimum requirements, preferred qualifications, and Knowledge/Skills/Abilities pull from the position description and are not editable.



15)Enter more specifics for the posting under the Posting Detail Information Section. In the Applicant Reviewer field, the person who will be moving the applicants through the dispositions or applicant statuses <u>must</u> be added. More than one applicant reviewer can be added. Once complete, click Save & Continue. If you plan to advertise externally, you must indicate the sources. All postings must be live for a minimum of 5 business days.

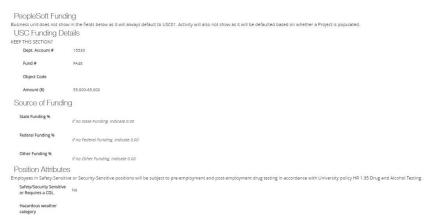


Page | 6 Revised November 2023

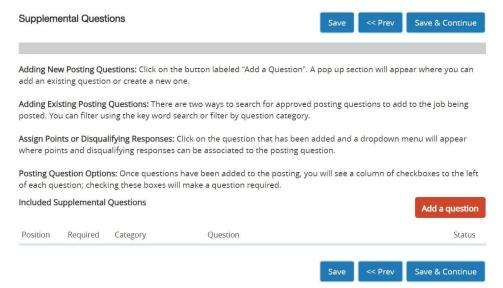


Faculty & Staff - Research Grant & Time Limited

16) <u>Funding Information</u>: This pulls from the position description and is not editable. You can make changes as applicable to funding distribution on the hiring proposal.



17)<u>Supplemental Questions</u>: The system will allow you to add qualifying questions for applicants to complete. Refer to the <u>Quick Reference Guide Adding</u> Supplemental Questions.

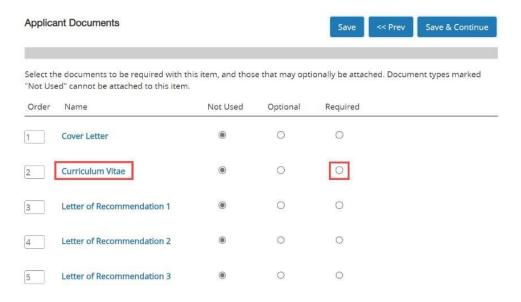


- 18) <u>Applicant Documents</u>: You can select document types that you would like applicants to upload in addition to their application. (i.e. cover letter, resume, curriculum vitae, etc.)
 - The curriculum vitae or resume will need to be listed as a required document for all faculty positions. The faculty application does not include a section to include employment or education experience.

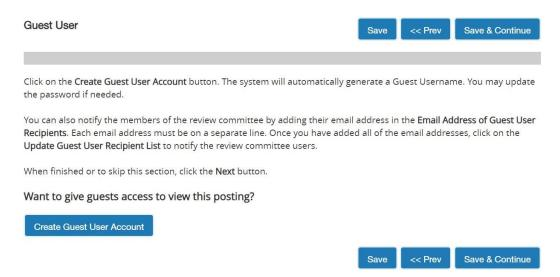
Page | 7 Revised November 2023



Faculty & Staff - Research Grant & Time Limited



19)<u>Guest Users:</u> Can be added to the system to review applications. This functionality is for individuals outside of the university serving on interview panels. This includes Affiliates and student employees as they do not have access in PeopleAdmin.

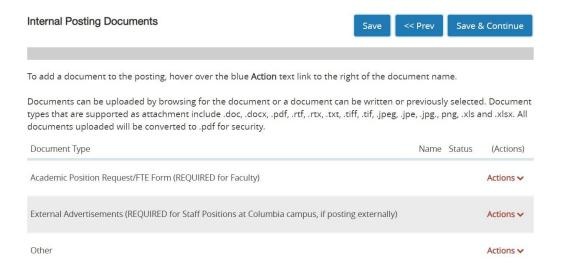


20) <u>Internal Posting Documents</u>: No documents are required to be uploaded for Faculty RGP/TL positions.

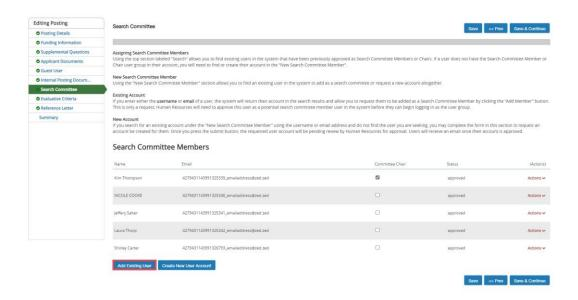
Page | 8 Revised November 2023



Faculty & Staff - Research Grant & Time Limited



21) Search Committee: You can identify and invite members of your search committee to review and evaluate applicants through the system. Click on Add Existing User, this will bring you to a screen where you can select an existing user. You can search by name or department. Locate the member you want to add and click on Add Member. Refer to the Quick Guide for Adding Search Committee Members and Establishing Evaluative Criteria.

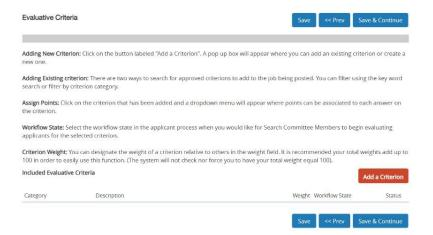


Page | 9 Revised November 2023



Faculty & Staff - Research Grant & Time Limited

22) Evaluative Criteria: You can add criteria that you would like your search committee members to use to assess each candidate. This works similar to supplemental questions. Click on Add a Criterion - Select Category – select the questions you want the committee to assess the applicant on and click submit. Refer to the Quick Guide for Adding Search Committee Members and Establishing Evaluative Criteria.



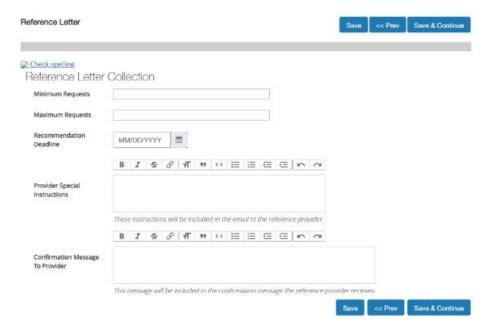
Optional

23)Reference Letter: You can enter the minimum number of reference letter requests you would like to receive electronically and or the maximum number of reference letter requests. A recommendation deadline can also be created as well as any special instructions or messages you would like to send to the reference letter providers. It is highly recommended that a deadline is not included. This may eliminate providers from uploading letters. (Example: If a posting is open until filled, having a deadline for the recommendation letters, may cause applicants that apply after the deadline date and until the position is closed, to run into an issue with getting their letters uploaded or applicants.)

Page | 10 Revised November 2023



Faculty & Staff - Research Grant & Time Limited



24)Review all your information. When you reach the Summary tab, any tab that has an orange exclamation point (!) next to it indicates required information is missing and must be completed before moving forward.

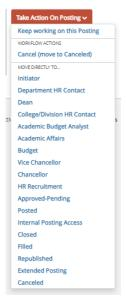


- 25)Hover over the Take Action on Posting tab and select the appropriate next workflow state depending upon your departmental approval structure. If multiple vacancies, you must route to HR Class/Comp before submission to HR Recruitment.
 - Initiator and Department route to College/Division HR.
 - College/Division can also route internally to Dean or Academic Budget Analyst if internal workflow deems appropriate.
 - College/Division HR can route to HR Recruitment for posting.

Page | 11 Revised November 2023



Faculty & Staff - Research Grant & Time Limited



- 26)Add any comments in the Comment Box, keeping in mind these comments appear in the message sent to the next approver in the workflow and **become a permanent part of the recruitment record and cannot be removed**.
 - If you would like to add this posting to your watch list, it can be selected at this time.



27)Once the action is complete, you will receive a message that explains the posting was successfully transitioned.

Page | 12 Revised November 2023