CIRCLEIN: PARTNERING FOR STUDENT SUCCESS





IMPROVE SUCCESS IN BOTTLENECK COURSES



- High DFW rates → sciences, math and computing
- High DFW rates have a negative impact on:
 - first generation students
 - low-income backgrounds
 - underrepresented groups

Fall '22
26.7 % DFW
Pell grant / TRIO 28.5%
Pell grant / Non-TRIO 40.8%

Fall '23 20.8 % DFW

20.5%

30.1%



WHY CIRCLE-INP

- Virtual peer-led community
- Builds on gamification research and collaborative learning to:
 - increase student learning
 - increase student retention
- Incorporates tools that students use in one app:
 - Similar to What'sApp, GroupMe,
 Quizlet and Zoom combined in 1
- NSF Grant Funded
- USC Goal: Decrease DFW rates



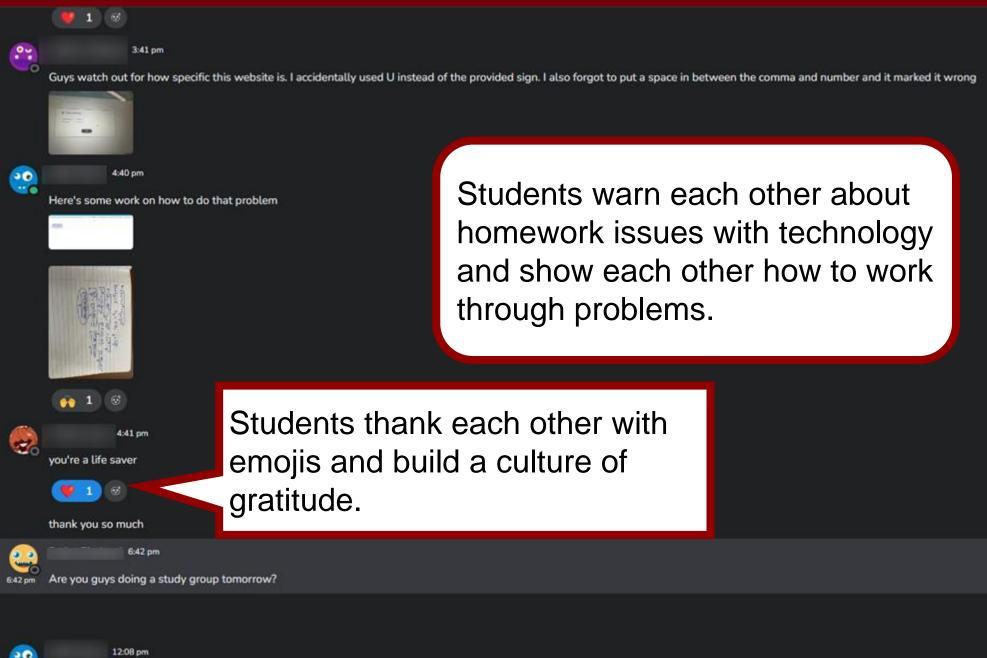


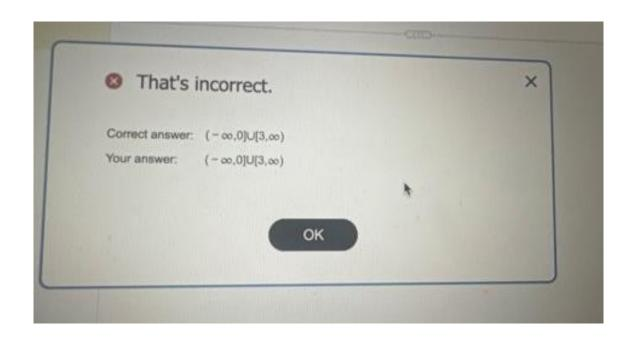
STUDENTS LEVERAGE EACH OTHER

- Chat Rooms: Students interact with each other in a safe space.
- ✓ Shared Notes: Upload a photo of handwritten class notes, or type in notes to share with the class.
- ✓ Flashcards: Create study aids and study cards created by your classmates.
- ✓ Anonymous Questions: No question is a stupid question.
- ✓ Posts: Create text announcements or add formulas with LaTeX editor.
- ✓ Resources: Attach videos from the internet, PDFs, URLs, or any type of attachment to be shared with all classmates.






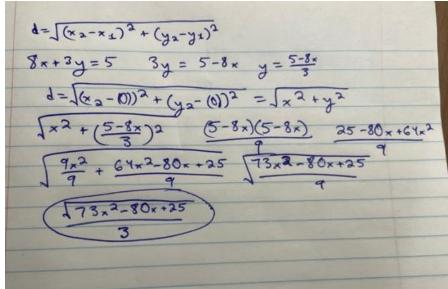




Consider the point (x,y) lying on the graph of the line 8x + 3y = 5. Let L be the distance from the point (x,y) to the origin (0,0). Write L as a function of x.

$$L = \frac{\sqrt{73x^2 - 80x + 25}}{3}$$





South Carolina

COURSE FEEDBACK

Students are asked 4 questions:

- 1. Did you accomplish your study goals this week?
- 2. How do you feel you are doing in class (overwhelmed, anxious, on track, confident)?
- 3. Is there anything you're struggling with or need help with?
- 4. Do you have any questions you can't find answers to or any unresolved needs in this class?



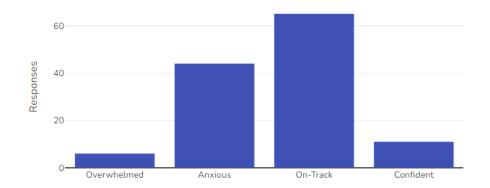


HOW DO YOUR STUDENTS FEEL?

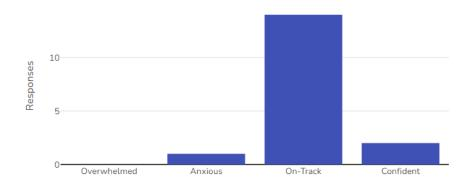
Week 2

Week 5

How students feel about class

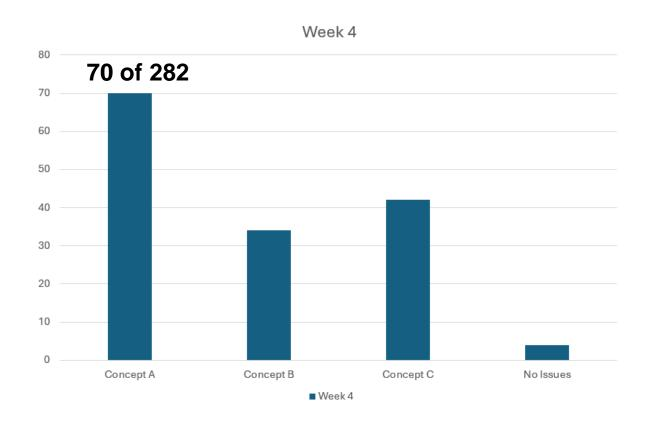


How students feel about class





WHAT ARE YOU STRUGGLING WITH?



A= Adjusting Journal Entries

B= Debits and Credits

C= Financial Statements

D= Not Struggling



WHAT INSTRUCTORS SAY

"Receiving real-time feedback from students about my lecture, including what they learned and what they may still be struggling with, made me a better teacher."

Professor, ACCT 225

"I don't think students **need one more thing to do**, they already have too much on their plate."

Professor, ACCT 225

"What I like most about CircleIn is its ability to **foster engagement** and **collaborative learning** among students, and **improve my teaching.**" Professor, Math 141

ENGAGEMENT EXPERIMENTS



- Class competitions
- Instructor Incentives
- Student contests
- SI contests
- Participation grade
- Regular communication with faculty



FALL 2023 USC PILOT

87% Student Engagement

ACCT225

6 sections
961
Students

MATH141

7 sections 358 Students



STUDY ACTIONS ACROSS ALL SECTIONS (FALL 2023)

521,941 Total Study Actions

7,104 Flashcards created

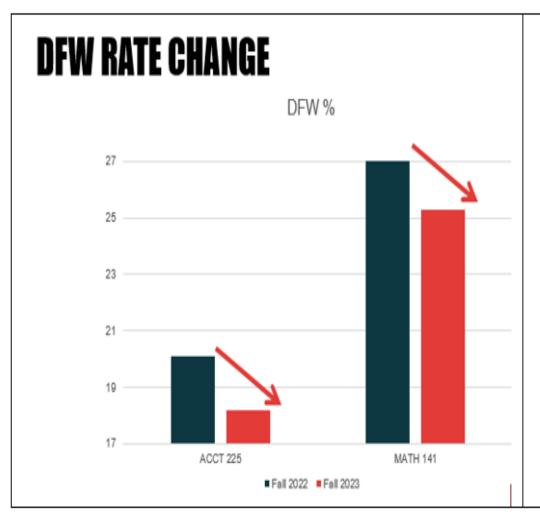
3,292 Questions Asked

1,671 Class Messages

1,410 Direct Messages



ACCT-225 Section	Enrolled Student	Using CircleIn	Engaged	Feedback Submission	Study Actions	Actions per user avg.
1	395	324	82%	0	37,012	114
<mark>2</mark>	<mark>155</mark>	<mark>155</mark>	<mark>100%</mark>	<mark>1,527</mark>	<mark>226,807</mark>	<mark>1,463</mark>
3	<mark>118</mark>	<mark>118</mark>	<mark>100%</mark>	<mark>1,017</mark>	<mark>90,861</mark>	<mark>770</mark>
4	121	98	81%	0	17,233	175
5	87	81	93%	0	19,718	243
<mark>6</mark>	<mark>93</mark>	<mark>92</mark>	<mark>99%</mark>	<mark>747</mark>	<mark>56,543</mark>	<mark>636</mark>
MATH-141 Section	Enrolled Student	Using CircleIn	Engaged	Feedback Submission	Study Actions	Actions per
4				GubiiiiGGiGii	710110110	user avg.
<mark>1</mark>	<mark>53</mark>	<mark>53</mark>	<mark>100%</mark>	334	70,557	1,331
1 2	53 49	53 47	<mark>100%</mark> <mark>96%</mark>			
				<mark>334</mark>	<mark>70,557</mark>	<mark>1,331</mark>
2	<mark>49</mark>	47	<mark>96%</mark>	334 263	70,557 40,303	1,331 857
3	<mark>49</mark> 54	<mark>47</mark> 35	<mark>96%</mark> 65%	334 263 0	70,557 40,303 15,058	1,331 857 430
234	495447	473538	96% 65% 81%	334 263 0 0	70,557 40,303 15,058 15,368	1,331 857 430 404

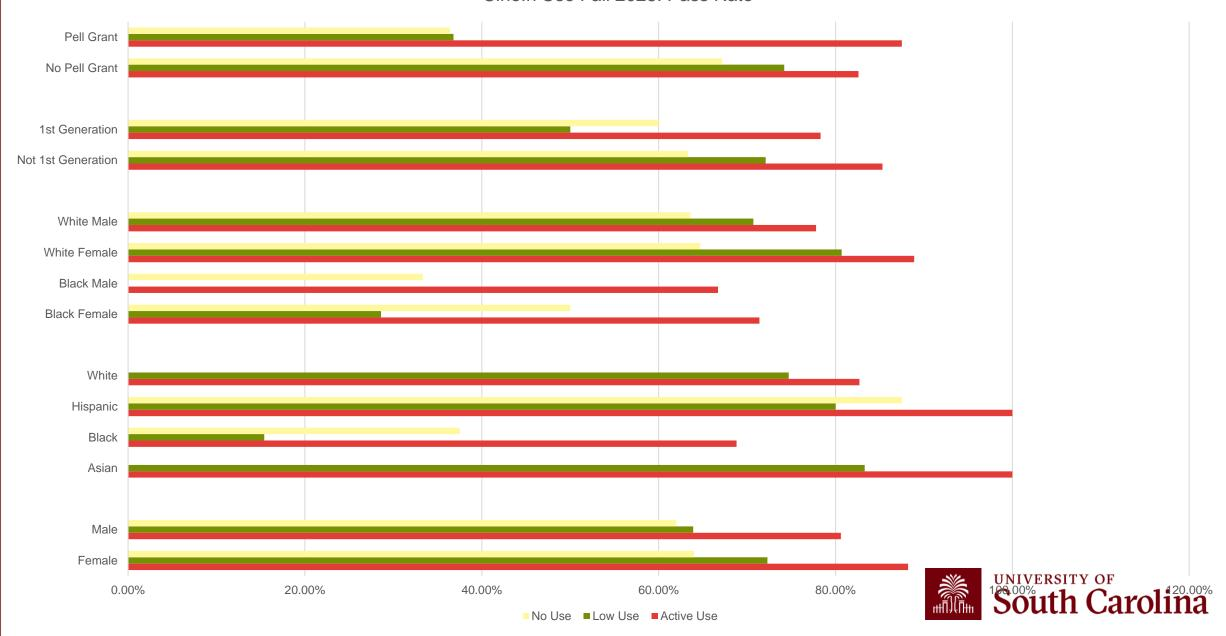


A,B,C PASS RATE CHANGE

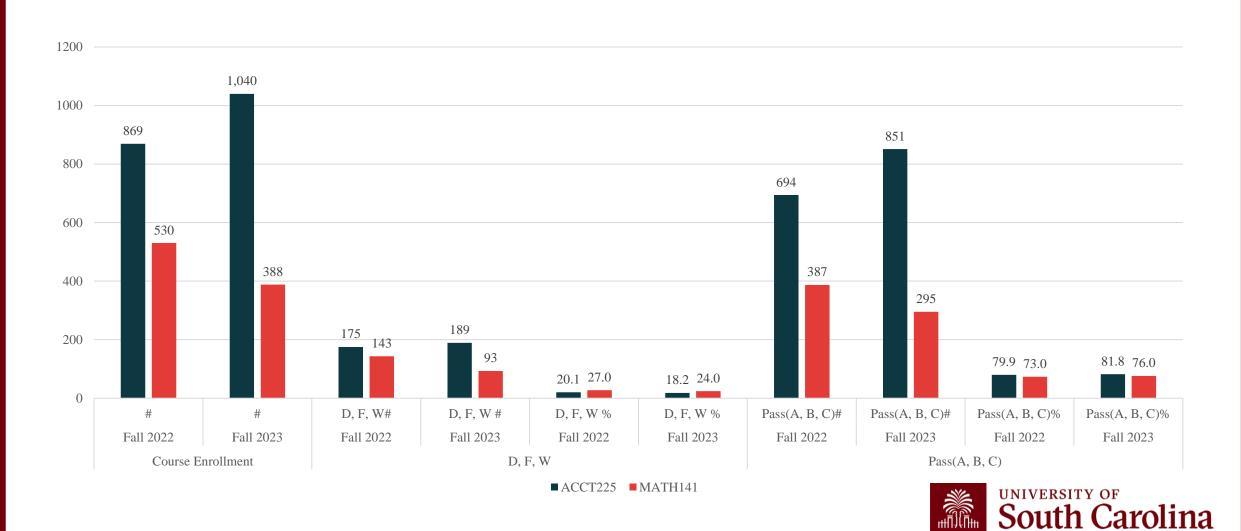




CirleIn Use Fall 2023: Pass Rate



PASS RATES (A, B, C) AND DFW ACCT225 & MATH141 FALL 2022 AND FALL 2023



NEXT STEPS

- Focus groups / end of semester surveys with students, faculty, SIs
- Preparation for year 2 of pilot
- Review of year 1 data, paying particular attention to DFW rates
- Use of data to drive conversations about DFW rates





THANK YOU!

Lara Lomicka Anderson
Interim Vice Provost for Undergraduate
Studies
Iomicka@sc.edu

